845-454-3111 | 800-549-4243 BC UNIVERSAL ID/OD BENCH COMPARATOR

ORDERING INFORMATION									
PART #	DESCRIPTION	"T" CONFIGURATION		"Y" CONFIGURATION					
		I.D. RANGE	O.D. RANGE	I.D. RANGE	O.D. RANGE				
BC1	Gaging Fixture with 3 contacts, 3 holders, and .0001" grad. indicator	.75" - 4.44"	.25" - 5.19"	.75" - 5.25"	.25" - 6.00"				
BC1-NI	Same as above, less indicator								
BC2	Gaging Fixture with 3 contacts, 3 holders, and .0001" grad. indicator	2" - 8.44"	1.5" - 9.19"	2" - 10.00"	1.5" - 10.88"				
BC2-NI	Same as above, less indicator								

4:5 RATIO INDICATORS FOR RECOMMENDED USE WITH 3 POINT "Y"CONFIGURATION

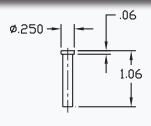
Example: .010 spindle travel is displayed as .008" on indicator

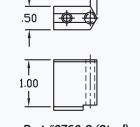


MODEL	2DMR025-017	2DMR125-05Z	2DMR005-002mmZ	2DMR5-01mmZ	MT543-287B
Total Travel	.020"	.100"	0.4mm	4.0mm	.500"/12mm
Graduation	.0001"	.0005"	0.002mm	0.01mm	Selectable
Revolutions	2.5 Rev.	2.5 Rev.	2.5 Rev.	5 Rev.	N/A
Travel/Rev.	.008"	.040"	0.16mm	0.8mm	N/A



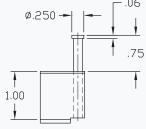
Dorsey Products proudly made in the USA



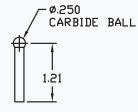


Part #BCC-GS25 Steel groove contact

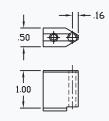
Part #2760-S (Steel)
Part #2760-C (Carbide)
Contact holder, sharp
(1 required)



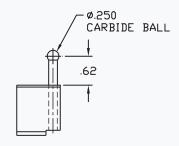
Part #BCC-GS25 Shown in contact holder part #2760



Part #BCC-CB25
Carbide ball contact



Part #2759-S (Steel)
Part #2759-C (Carbide)
Contact holder, flat
(2 required)



Part #BCC-CB25 Shown in contact holder part #2760